

## इरकॉन इन्टरनेशनल लिमिटेड

(भारत सरकार का उपक्रम)



#### **IRCON INTERNATIONAL LIMITED**

(A Govt. of India Undertaking)
An integrated Engineering and Construction Company

#### IRCON/SECY/STEX/124

12th August, 2021

**BSE Limited** 

Listing Dept./ Dept of Corporate Services

Phiroze Jeejeebhoy Towers

**Dalal Street** 

Mumbai - 400 001

बीएसई लिमिटेड

लिस्टिंग विभाग / कॉर्पोरेट सेवा विभाग

पी. जे. टावर्स,

दलाल स्ट्रीट

मुंबई- 400 001

Scrip code / ID: 541956 / IRCON

National Stock Exchange of India Limited

Listing Department

Exchange Plaza, Plot no. C/I, G Block

Bandra - Kurla Complex,

Bandra (East) Mumbai - 400 051

नेशनल स्टॉक एक्सचेंज ऑफ इंडिया लिमिटेड

लिस्टिंग विभाग

एक्सचेंज प्लाजा, प्लॉट नं सी / आई, जी ब्लॉक

बांद्रा-कुर्ला कॉम्प्लेक्स,

बांद्रा (पूर्व) मुंबई-400 051

Scrip Code: IRCON

Sub: Intimation of Investor Presentation- Q1FY22/ निवेशक प्रस्तुति की सूचना- Q1FY22

Dear Sir/Madam,

Pursuant to Regulation 30 of the SEBI (Listing Obligations and Disclosure Requirements) Regulations, 2015, please find attached the copy of Investor Presentation on unaudited financial results of first quarter ended on 30<sup>th</sup> June, 2021.

Please take note of above information on record.

सेबी (सूचिबद्ध दायित्व एवं प्रकटीकरण अपेक्षाए) विनियमन, 2015 के विनियमन 30 के तहत , 30 जून, 2021 को समाप्त पहली तिमाही के अलेखापरीक्षित वित्तीय परिणामों पर निवेशक प्रस्तुति की प्रति संलग्न है।

कृपया उपरोक्त जानकारी को रिकॉर्ड पर लें

धन्यवाद,

भवदीया.

कृते इरकॉन इंट्ररनेशनल लिमिटेड

(रित् अरोडा)

कम्पनी संचिव एवं अनुपालन अधिकारी

सदस्यता क्र.: FCS 5270













**Financial Highlights** 



**Performance Indicator** 



**Financials** 



**Q1FY22 Highlights** 



**Order Book** 



**Projects** 



**Awards** 





Financial Highlights

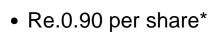


XXXXXXXXXXX



## **Q1FY22 Financial Highlights**

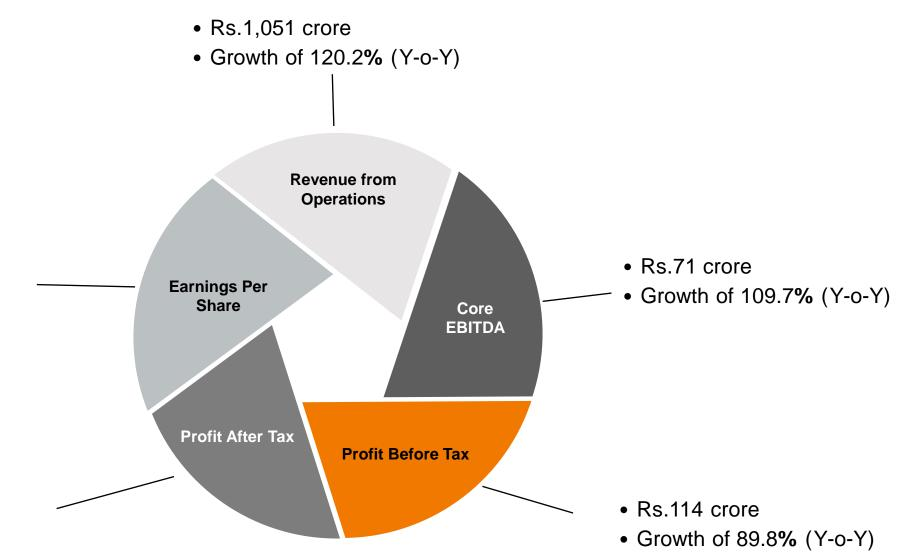




• Growth of 112.4% (Y-o-Y)

\*Face Value Rs.2 per Share

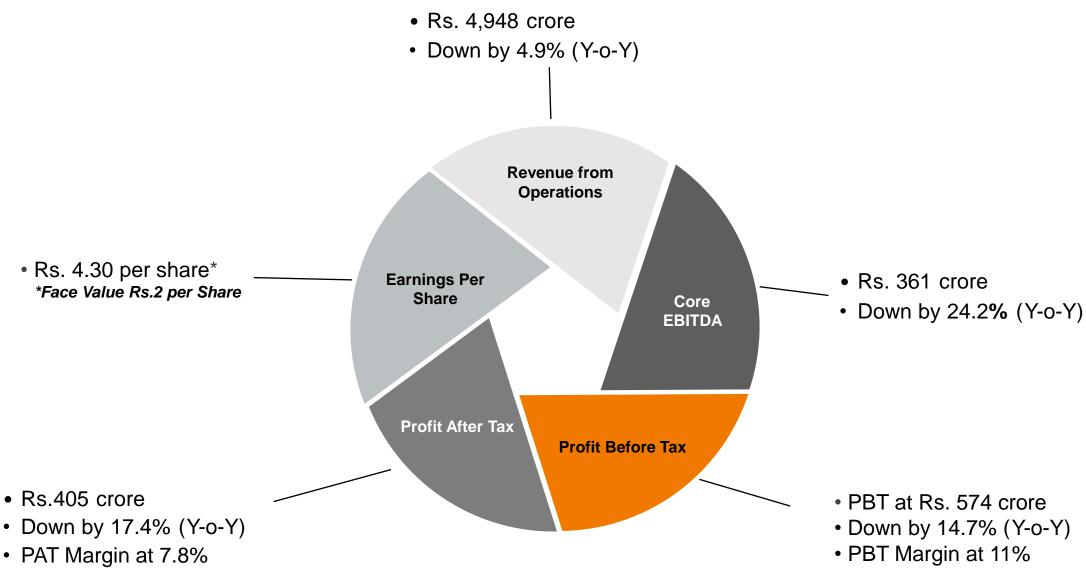
- Rs.85 crore
- Growth of 112.4% (Y-o-Y)





#### **FY21 Financial Highlights**





\*IRCON underwent 1:5 Stock spilt in April 2020 and Bonus issues in the ratio of 1:1 in May 2021





Performance Indicators



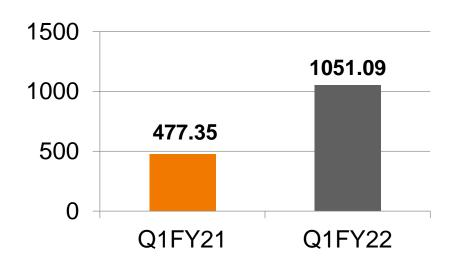




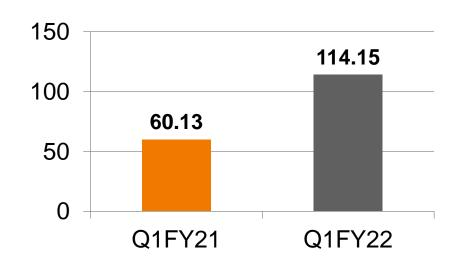
## Q1FY22 (Y-o-Y) Performance Indicators (Rs. Crore)



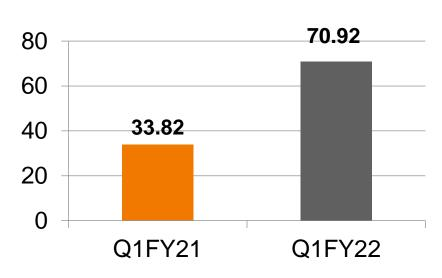
#### **Revenue from Operations**



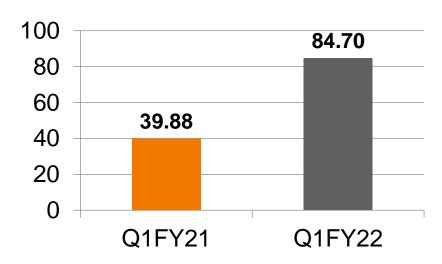
**Profit Before Tax** 



**Core EBITDA** 



**Profit After Tax** 

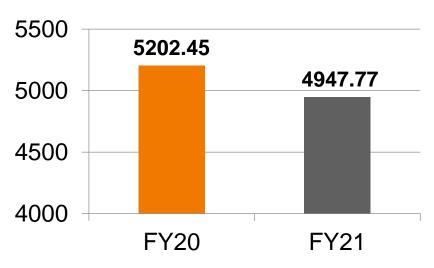




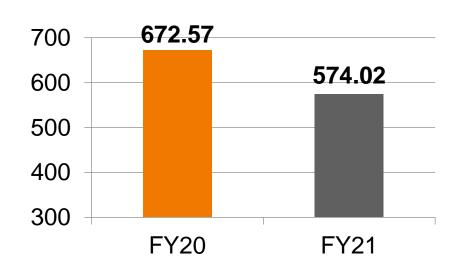
## **FY21 Performance Indicators (Rs. Crore)**



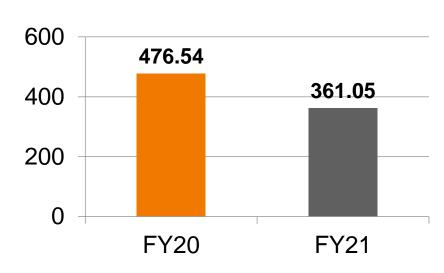




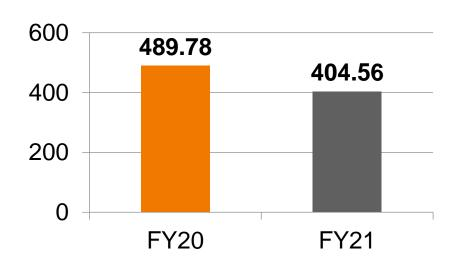
#### **Profit Before Tax**



#### **Core EBITDA**



#### **Profit After Tax**







• Financials •







## **Q1 FY22 Income Statement (Standalone)**



INCOME STATEMENT (INR Cr)	Q1-FY22	Q4-FY21	Q-o-Q (%)	Q1-FY21	Y-o-Y (%)
Operating Revenue	1051.09	2260.39	(53.5)	477.35	120.2
Total Expenses (Excl. Depreciation & Finance Cost)	980.17	2083.71	(53.0)	443.53	121.0
Core EBITDA	70.92	176.68	(59.9)	33.82	109.7
Core EBITDA Margins (%)	6.75%	7.82%	(107 bps)	7.08%	(33 bps)
Depreciation	6.08	6.09	(0.2)	6.22	(2.3)
Finance Cost	3.09	1.86	66.1	3.60	(14.2)
Other Income	52.40	107.39	(51.2)	36.13	45.0
Profit Before Tax	114.15	276.12	(58.7)	60.13	89.8
Tax	29.45	90.79	(67.6)	20.25	45.4
Profit After Tax	84.70	185.33	(54.3)	39.88	112.4
PAT Margin (%)	7.68%	7.83%	(15 bps)	7.77%	(9 bps)
Other Comprehensive Income	1.16	(1.17)	-	(1.65)	_
Total Comprehensive Income	85.86	184.16	(53.4)	38.23	124.6
EPS Diluted (INR) (Face Value Rs.2 per share)	0.90	1.97	(54.3)	0.42	112.4

Note: IRCON underwent 1:5 Stock spilt in April 2020 and Bonus issues in the ratio of 1:1 in May 2021



#### **FY21 Income Statement (Standalone)**



INCOME STATEMENT (INR Cr)	FY21	FY20	Y-o-Y (%)
Operating Revenue	4,947.77	5,202.06	(4.9%)
Total Expenses (Excl. Depreciation & Finance Cost)	4,586.72	4,725.91	(3.0%)
Core EBITDA	361.05	476.15	(24.2%)
Core EBITDA Margins (%)	7.30%	9.15%	(185 bps)
Depreciation	24.84	15.93	(55.9%)
Finance Cost	14.73	27.31	(46.1%)
Other Income	252.54	239.66	5.4%
Profit Before Tax	574.02	672.57	(14.7%)
Tax	169.46	182.79	(7.3%)
Profit After Tax	404.56	489.78	(17.4%)
PAT Margin (%)	7.78%	9.00%	(122 bps)
Other Comprehensive Income	(1.21)	(2.95)	(59.0%)
Total Comprehensive Income	403.35	486.83	(17.1%)
EPS Diluted (INR)* (Face Value Rs.2 per share)	4.30	5.21	(17.5%)

<sup>\*</sup>IRCON underwent 1:5 Stock spilt in April 2020 and Bonus issues in the ratio of 1:1 in May 2021 12











## **Q1FY22 Highlights**



- IRCON has been awarded the Railway Electrification work of Rs.659 Crore, to be executed on EPC mode, from North Frontier Railways (NFR), Ministry of Railways on competitive basis among PSUs.
- As on 30<sup>th</sup> June, 2021, order book of the company stands at Rs.34,312 crore.
- In July 2021, Ircon Vadodara Kim Expressway Limited (IrconVKEL) (a wholly owned subsidiary of IRCON), has repaid loan of Rs.589.50 Crore to Ircon International Limited.
- Recently, despite of all the problems faced during the ongoing COVID-19, IRCON has completed 100 km track linking out of 372 km stretch entrusted to IRCON by Dedicated Freight Corridor Corporation of India Ltd (DFCCIL) between Vaitarna-Sachin section.





Order Book



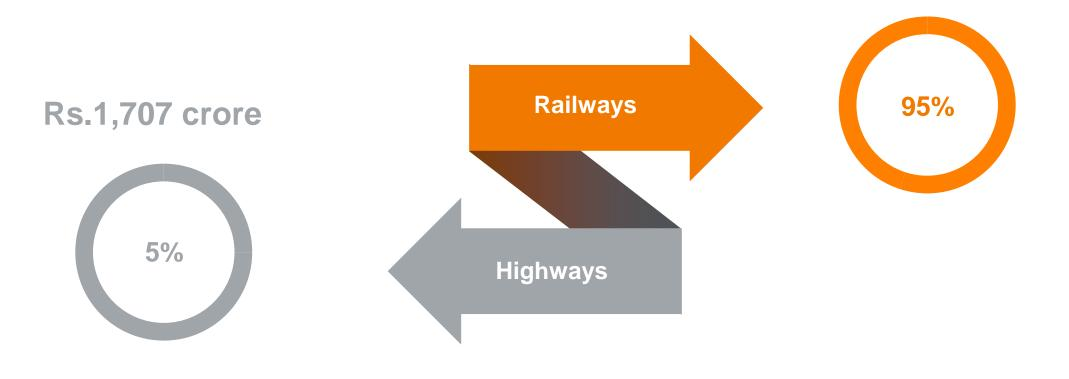


IXXXXXXXXXXXX





Rs.32,605 crore

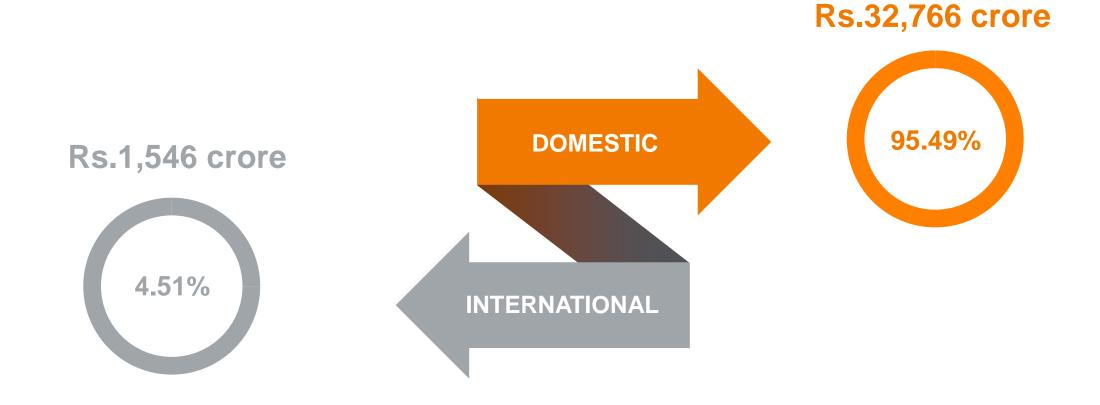


**Total Order Book: Rs.34,312 Crore** 



## **Geographical Break-up**



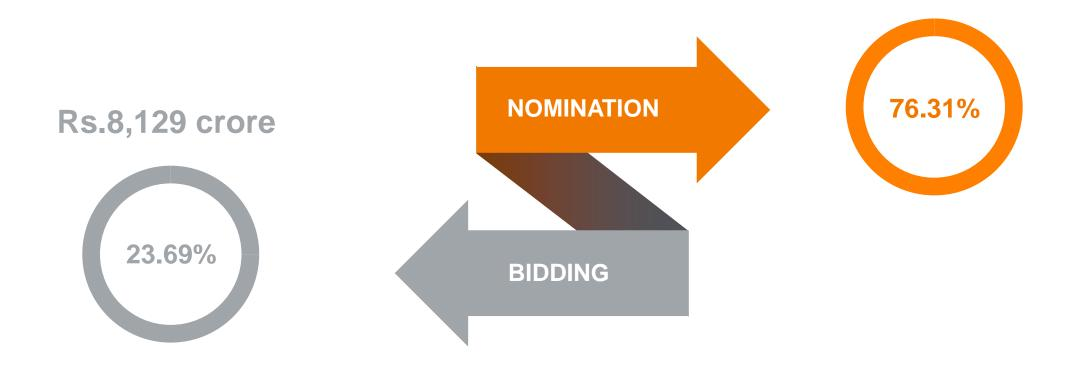


**Total Order Book: Rs.34,312 Crore** 





Rs.26,183 crore



**Total Order Book: Rs.34,312 Crore** 











## **Projects**
































## **Awards (FY 2020-21)**







World HRD Congress: National Award for Excellence in PSU Category: Increasing the Geo-Strategic Reach



Elets Magazine: 5<sup>th</sup> National PSU Summit

Category: Smart Infrastructure for Indian Railways



Elets Magazine: 5<sup>th</sup> National PSU Summit

Category: Building Sustainable Infrastructure & Development



Elets Magazine: 5th National PSU Summit

Category: Digital Transformation during Covid-19



World CSR Congress Awards

Category: Best Covid-19 Solution for Workforce Management

#### **Awards**







8th FICCI Quality Systems Excellence Award for Industry

Category: Good practices in Quality Systems



QCI – D.L. Shah Quality Awards 2020

Category: Technological innovation in Tunnelling Industry



ET Now: World HRD Congress Awards

Category: Dream Companies to work for (PSU Sector)



ET Now: World HRD Congress Awards

Category: Dream Companies to work for (Overall Rank 20)



World HRD Congress: National Awards for Excellence in PSU

Category: Innovation Social Media Outreach







12th CIDC Vishwakarma Award

Category: Best Professionally Managed Company (> Rs. 1,000 crore turnover category)



12th CIDC Vishwakarma Award

Category: Best Construction Project (Mathura - Kasganj project)



12th CIDC Vishwakarma Award

Category: Corona Warriors



12th CIDC Vishwakarma Award

Category: For utmost commitment and vibrant work environment



World CSR Congress Awards

Category: Best Corporate Social Responsibility Practices







World HRD Congress: National Awards for Excellence in PSU

Category: Exemplary Leader of the Year to CMD



IEI: Eminent Engineer Award

Category: Eminent Engineer Award to CMD



ET Now: World Leadership Awards

Category: Business Leader of the Year to CMD



ET Now: World HRD Congress Awards

Category: Visionary Leader Award to CMD



12th CIDC Vishwakarma Award Category: Industry Doyen Award to CMD



#### Safe Harbour



No representation or warranty, express or implied, is made as to, and no reliance should be placed on, the fairness, accuracy, completeness or correctness of the information or opinions contained in this presentation. Such information and opinions are in all events not current after the date of this presentation.

Certain statements made in this presentation may not be based on historical information or facts and may be "forward looking statements" based on the currently held beliefs and assumptions of the management of **IRCON** ("Company" or "**Ircon International Ltd**."), which are expressed in good faith and in their opinion reasonable, including those relating to the Company's general business plans and strategy, its future financial condition and growth prospects and future developments in its industry and its competitive and regulatory environment.

Forward-looking statements involve known and unknown risks, uncertainties and other factors, which may cause the actual results, financial condition, performance or achievements of the Company or industry results to differ materially from the results, financial condition, performance or achievements expressed or implied by such forward-looking statements, including future changes or developments in the Company's business, its competitive environment and political, economic, legal and social conditions. Further, past performance is not necessarily indicative of future results. Given these risks, uncertainties and other factors, viewers of this presentation are cautioned not to place undue reliance on these forward-looking statements. The Company disclaims any obligation to update these forward-looking statements to reflect future events or developments.

This presentation is for general information purposes only, without regard to any specific objectives, financial situations or informational needs of any particular person. This presentation does not constitute an offer or invitation to purchase or subscribe for any securities in any jurisdiction, including the United States. No part of it should form the basis of or be relied upon in connection with any investment decision or any contract or commitment to purchase or subscribe for any securities. None of our securities may be offered or sold in the United States, without registration under the U.S. Securities Act of 1933, as amended, or pursuant to an exemption from registration there from. This presentation is confidential and may not be copied or disseminated, in whole or in part, and in any manner.

Concept IR Disclaimer: Concept IR is an Independent Investor Relations Management Service company. This Presentation has been prepared by Concept IR based on information and data which the Company considers reliable, but Concept IR and the Company makes no representation or warranty, express or implied, whatsoever, and no reliance shall be placed on, the truth, accuracy, completeness, fairness and reasonableness of the contents of this Presentation. This Presentation may not be all inclusive and may not contain all of the information that you may consider material. Any liability in respect of the contents of, or any omission from, this Presentation is expressly excluded. Concept IR also hereby certifies that the directors or employees of Concept IR do not own any stock in personal or company capacity of the Company under review.



# For Further Information

## THANK YOU

#### **Shri Surajit Dutta**

CFO & Chief Investor Relation Officer

Ircon International Limited

Tel: 011-26530459

E-mail: surajit.dutta@ircon.org

#### **Gaurav Girdhar / Sanjay Punjabi**

Concept Investor Relations

Tel: +022 40558900

M: +91 7798232425 / +91 98210 80048

E-mail: gaurav.g@conceptpr.com / sanjay@conceptpr.in

